

crop the CHRISTMAS THINGS and the CHRISTMAS WISHES to create your own Christmas card for your mummy and daddy

a christmas full of joy

HOPPY XMOS!

I WISH YOU

a verymerryChristmas

CHRISTMAS WISHES

read

learn


crop

CHRISTMAS Time


CHRISTMAS THINGS I KNOW

color drav

crop



create your Christmas card



christmas from 2 I Wish you heart a very merry with all my

Christmas OMENTY Y



from

decorate your HOUSE for Christmas with your Christmas things



imagine

color

learr

Father Christmas

melody like "San Martino campanaro"

Father Christmas, Father Christmas,
He got stuck, he got stuck;
Coming down the chimney,
Coming down the chimney;
What bad luck, what bad



	MUO	901	stuck	in	the	chimney/?
F					•	

got stuck in the ch___y

fill in match co

my perfect Christmas

imaaine

draw

write

TWÎNKLE TWÎNKLE LÎTTLE STAP

Twinkle, twinkle, little star, How I wonder what you are! Up above the world so high, Like a diamond in the sky; Twinkle, twinkle, little star, How I wonder what you are!

THE WORDS

twinkle	
star	
world	
sky	

listen learn sing

Christmas_ giffs I would like imagine

Jingle bells

Jingle bells, jingle bells
Jingle all the way!

O what fun it is to ride

On a one-horse open sleigh

Oh! Jingle bells, jingle bells

Jingle all the way!

O what fun it is to ride

Un a one-horse open sleigh

Dashing through the snow
On a one-horse open sleigh
Over fields we go
Laughing all the way
Bells on bob-tails ring
Keeping spirits bright
Oh What fun it is to sing
A sleighing song tonight

Oh! Jingle bells, jingle bells Jingle all the way!

O what fun it is to ride

On a one-horse open sleigh

Oh! Jingle bells, jingle bells

Jingle all the way!

O what fun it is to ride


On a one-horse open sleigh.

listen learn sing

tags for christmas gifts

to from	
to From	
to from	
to_ from	0

color crop



HOW TO MAKE YOUR OWN REINDEER LOLLYPOPS

This is such a cute Christmas craft that would make great gifts for your Brisbane Kids' friends.

STEP 1.

Organise all of your materials.



What you will need:

Cardboard or coloured paper

Scissors

Pens, crayons, glitter or other decorating materials

Glue

Round lollypops

STEP 2.

Draw the outline of a reindeer head on a piece of cardboard or coloured paper. Cut around outline. To make one face, you will need two identical shapes.

STEP 3.

Carefully cut a round hole in place of the nose on both pieces.

STEP 4.

Decorate the face of your reindeer by drawing or gluing the features onto one head shape.

STEP 5.

Once decorated and dry, place one head shape face down, place the lollypop on top (lining up the sweet with the hole in the card) and then place the other head shape face up on top.

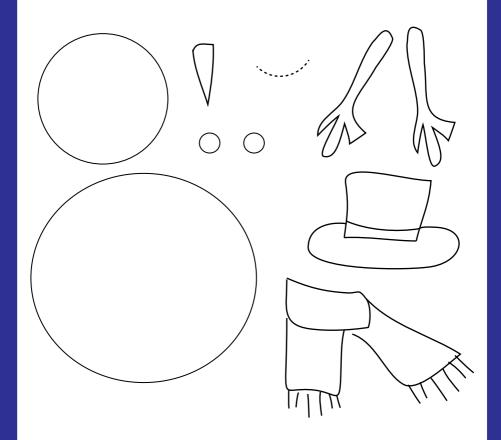
STEP 6.

Glue both pieces of cardboard together to secure the lollypop between the two cards.

work with mum/dad/teacher

one uan two 2 †[] three 3 tri four 4 for five 5 faiv six 6 sics 7 seven seven eight 8 eit nine 9 nain 10 ten ten eleven 11 ileven twelve 12 tuelv thirteen 13 tertin fourteen 14 fortin fifteen 15 fiftin

DO YOU WANT TO BUILD A SNOWMAN?



face body
eyes nose mouth
arms hat scarf

match crop

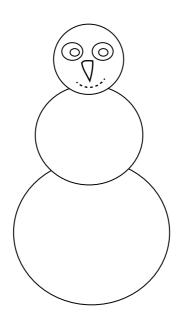
BUILD YOUR SHOWMAN!

match color paste

I'm a little snownan

I'm a little snowman short and fat, Here's my scarf and here's my hat. When I see the snowfall, Hear me shout "All you children please come out!"

dress the little snowman



read learn draw color

ON CHRÎSTMAS EVE IN THE EVENING

what I DO

draw

learn

ON CHRISTMAS EVE FOR DINNER

What I EAT

draw

learn

ON CHRÎSTMAS DAY IN THE MORNING

where I GO

draw

learn

I spend my Christmas holidays WITH

WHERE and HOW I spend my Christmas holidays

We wish you a Merry Christmas

We wish you a Merry Christmas
We wish you a Merry Christmas
We wish you a Merry Christmas
And a Happy New Year

Good tidings we bring
To you and your kin
We wish you a Merry Christmas
And a Happy New Year

read listen learn sing

I wish a Merry Christmas to



Imagine



Imagine there's no heaven
It's easy if you try
No hell below us
Above us only sky
Imagine all the people
Living for today...



Imagine there's no countries
It isn't hard to do
Nothing to kill or die for
And no religion too
Imagine all the people
Living life in peace...





You may say I'm a dreamer
But I'm not the only one
I hope someday you'll join us
And the world will be as one

Imagine no possessions
I wonder if you can
No need for greed or hunger
A brotherhood of man
Imagine all the people
Sharing all the world...

You may say I'm a dreamer
But I'm not the only one
I hope someday you'll join us
And the world will live as one


send your message of peace to children like you

choose to draw and/or write

a message of peace

t0:

fROM:




Crop all the rectangles and build your christmas puzzle

Crop all the rectangles and build your christmas puzzle

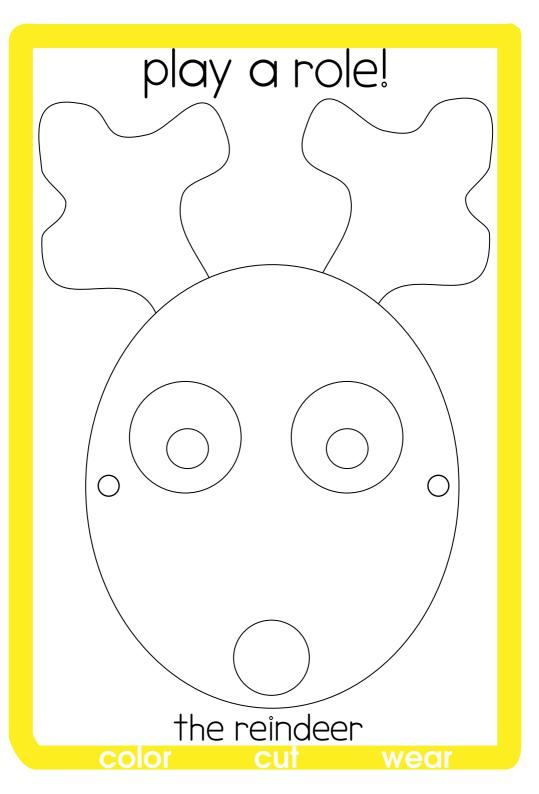
draw 3 Cristmas characters

play a role!




the snowman

color cut wea



play a role!



the elf

color

cut

wear